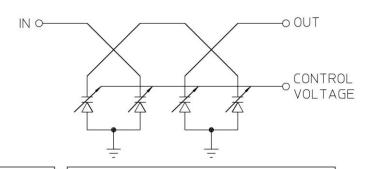
PEP-4S SERIES - PHASE SHIFTERS

TECHNICAL FEATURE

FEATURES

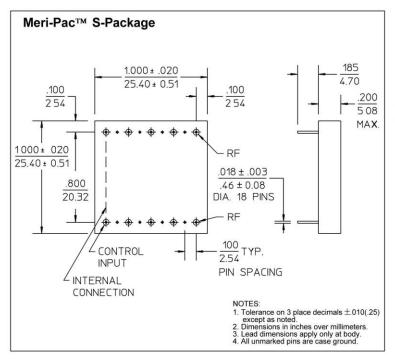
- Units to 400 MHz
- Continuous 0° to 360° Adjustment
- Voltage Controlled
- Hermetic, PC Package



PRINCIPAL SPECIFICATIONS

	Center Frequency, f _{o,} MHz	Usable Bandwidth
Model Number		

For complete Model Number replace *** with desired Center Frequency, fo in MHz.



General Notes:

- 1. The PEP-4S series of voltage variable Phase Shifters is offered in three popular IF center frequency ranges (30, 60 and 70 MHz) with other frequencies optional.
- 2. Each provides 0° to 360° phase shift and 10% bandwidth within the 10 to 400 MHz frequency range. The voltage controlled design has utility in systems requiring automatic phase control, closed loop feedback networks and steering of electronically scanned antennas.
- 3. Merrimac phase shifters are designed for high reliability and can be supplied screened to meet specific military and space requirements. 29Apr96

GENERAL SPECIFICATIONS

 $\begin{array}{lll} \mbox{Insertion Loss:} & \mbox{3 dB max.} \\ \mbox{Impedance:} & \mbox{50 } \Omega \mbox{ nom.} \\ \mbox{VSWR:} & \mbox{1.6:1 max.} \\ \mbox{Phase Shift Range:} & -360^{\circ} \mbox{min.} \end{@} \mbox{ fo} \end{array}$

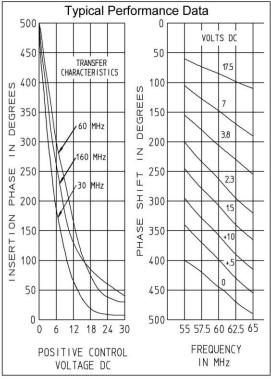
Phase Stability: 0.2°/°C

Control Voltage: 0.5 to +15V typ.

0.5 to +30 V max.

Input Power: 0 dBm max.* Weight, nominal: 3.5 oz (10 g) Operating Temp: -55° to $+85^{\circ}$ C

* Unit may be operated at +10 dB min reduced control range of 1.5 - 15 V. (+30 V no damage)





Microwave Solutions – Merrimac Industries 41 Fairfield Place, West Caldwell, NJ 07006

+ 1.973.575.1300 ext. 1309 • <u>mw@crane-eg.com</u>

www.craneae.com/mw

